

real estate

Real Estate Indicators Summary

	Date	Value	Change/ Rate (%)	Geography
Housing Starts Year-Over-Year Change; YTD	December 2021	15,017	62.6%	Calgary CMA
Total Monthly Value of Building Permits Seasonally Adjusted; Thousands; Year-Over-Year % Change	June 2021	\$535,181	73.8%	Calgary CMA
Major Calgary Projects Billions; Year-Over-Year Change	July 2021	\$21.2	-10.0%	City of Calgary
Benchmark Detached Calgary House Price Year-Over-Year Change	July 2021	\$492,000	2.93%	City of Calgary
Downtown Office Vacancy Rate Year-Over-Year Change	Q4 2021	33.2%	12.5%	City of Calgary
Suburban Office Vacancy Rate Year-Over-Year Change	Q4 2021	25.9%	13.1%	City of Calgary
Industrial Real Estate Availability Rate Year-Over-Year Change	Q4 2021	5.4%	-41.3%	City of Calgary

Year-Over-Year Change

Sources: City of Calgary Corporate Economics, Statistics Canada, Conference Board of Canada, CMHC, CBRE Limited, Calgary Real Estate Board, Alberta Enterprise and Advanced Education, Alberta Major Projects



^{*} Seasonally adjusted, 3 month moving average

Real Estate: Major Canadian City Comparison

	Vancouver	Edmonton	Calgary	Saskatoon	Toronto	Ottawa- Gatineau	Montréal	Canada
Housing Starts 2021 Annual	26,013	12,546	15,017	2,640	41,898	13,280	32,343	224,271
Total Value of Building Permits (Billions) 2021 Annual	\$9963.15 B	\$4493.97 B	\$6885.36 B	\$883.89 B	\$24009.44 B	\$5096.85 B	\$13100.31 B	#######
Downtown Office Vacancy Rate Q4 2021	7.2%	21.1%	33.2%	N/A	9.7%	9.9%	13.7%	15.8%
MLS Single Detached Benchmark Housing Price December 2021	\$1,944,900	\$404,300	\$512,300	\$365,200	\$1,449,200	\$768,500	\$599,100	\$896,600
MLS Composite Benchmark Housing Price Growth	17.3%	4.0%	9.6%	6.5%	31.0%	16.2%	21.3%	26.6%

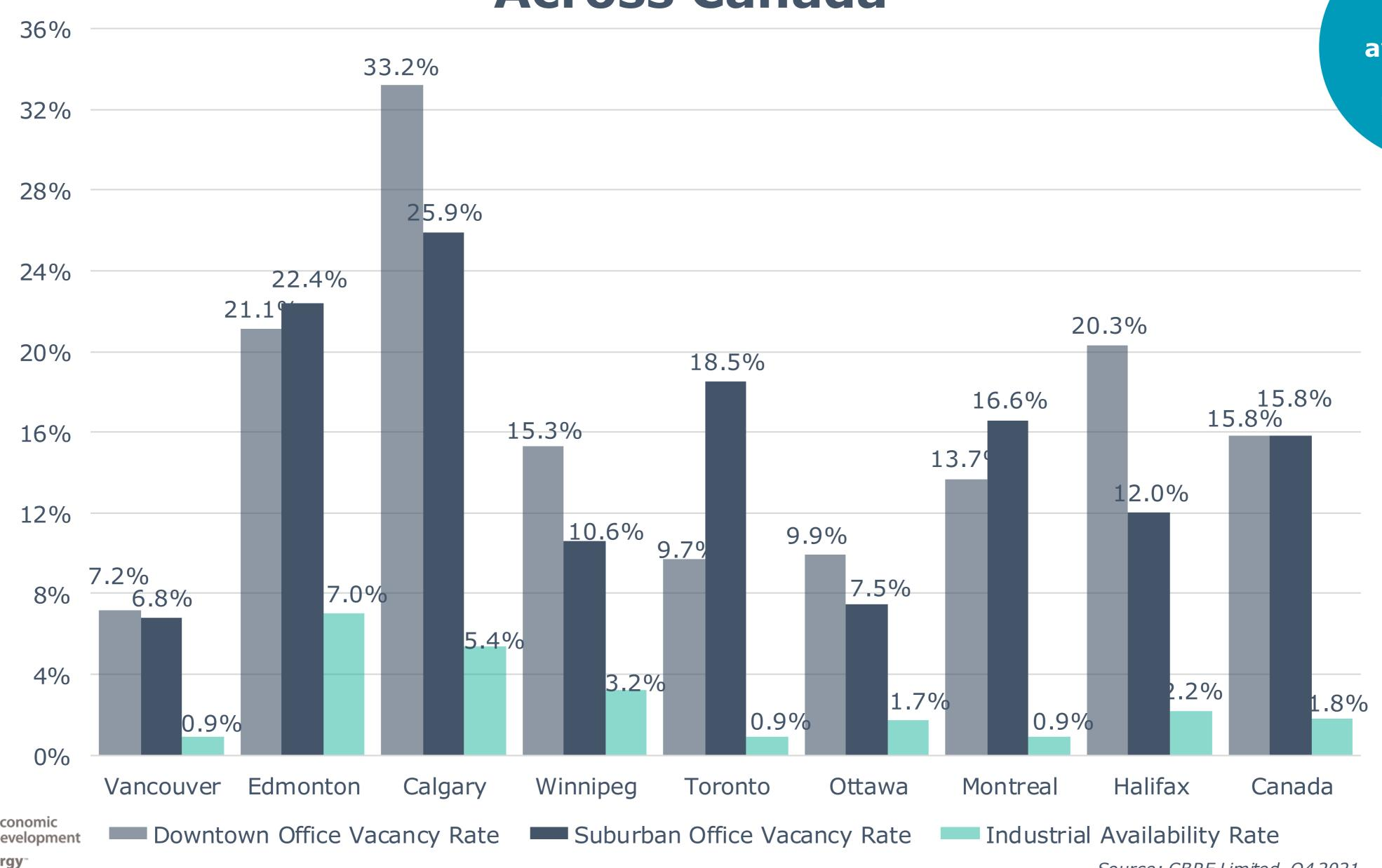
December 2020 – December 2021

Source: Canada Mortgage and Housing Corporation, Canadian Real Estate Association, CBRE Limited, Statistics Canada



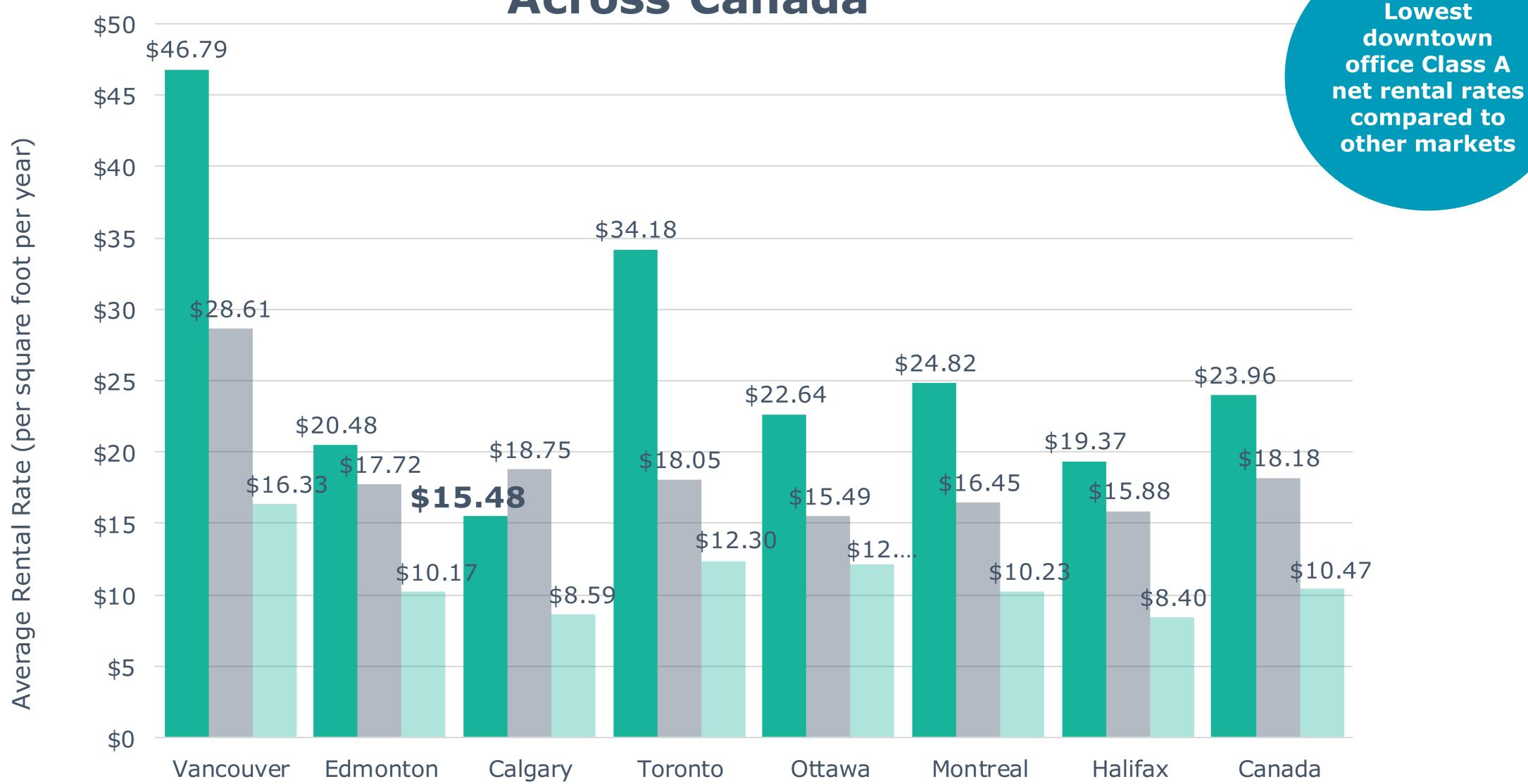
Commercial Real Estate Vacancy Rates Across Canada







Commercial Real Estate Net Rental Rates Across Canada





Source: CBRE Limited, Q4 2021

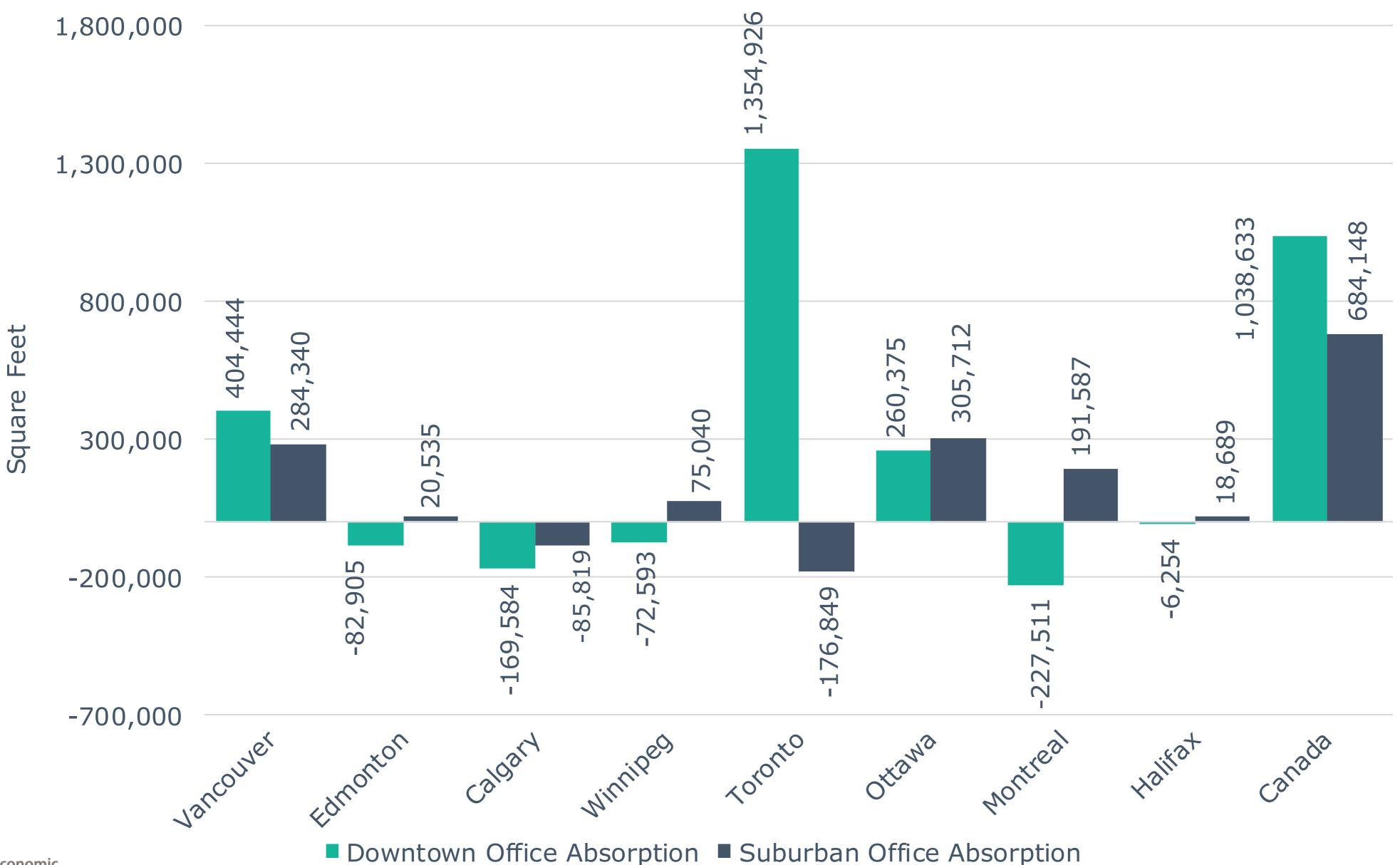
Lowest

Downtown Office Average Class A Net Rent

Industrial Average Net Rent

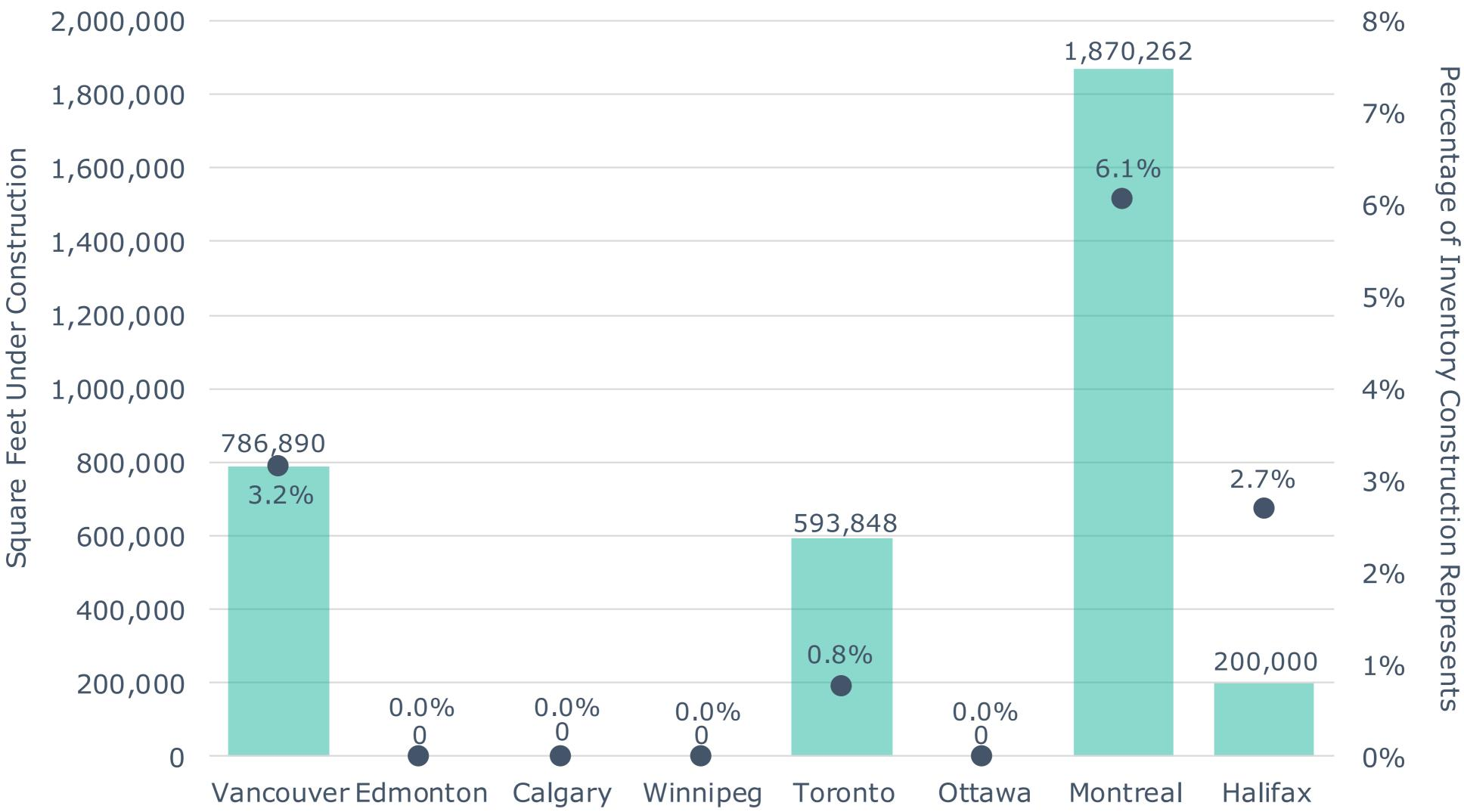
Suburban Office Average Class A Net Rent

Office Space Absorption Across Canada





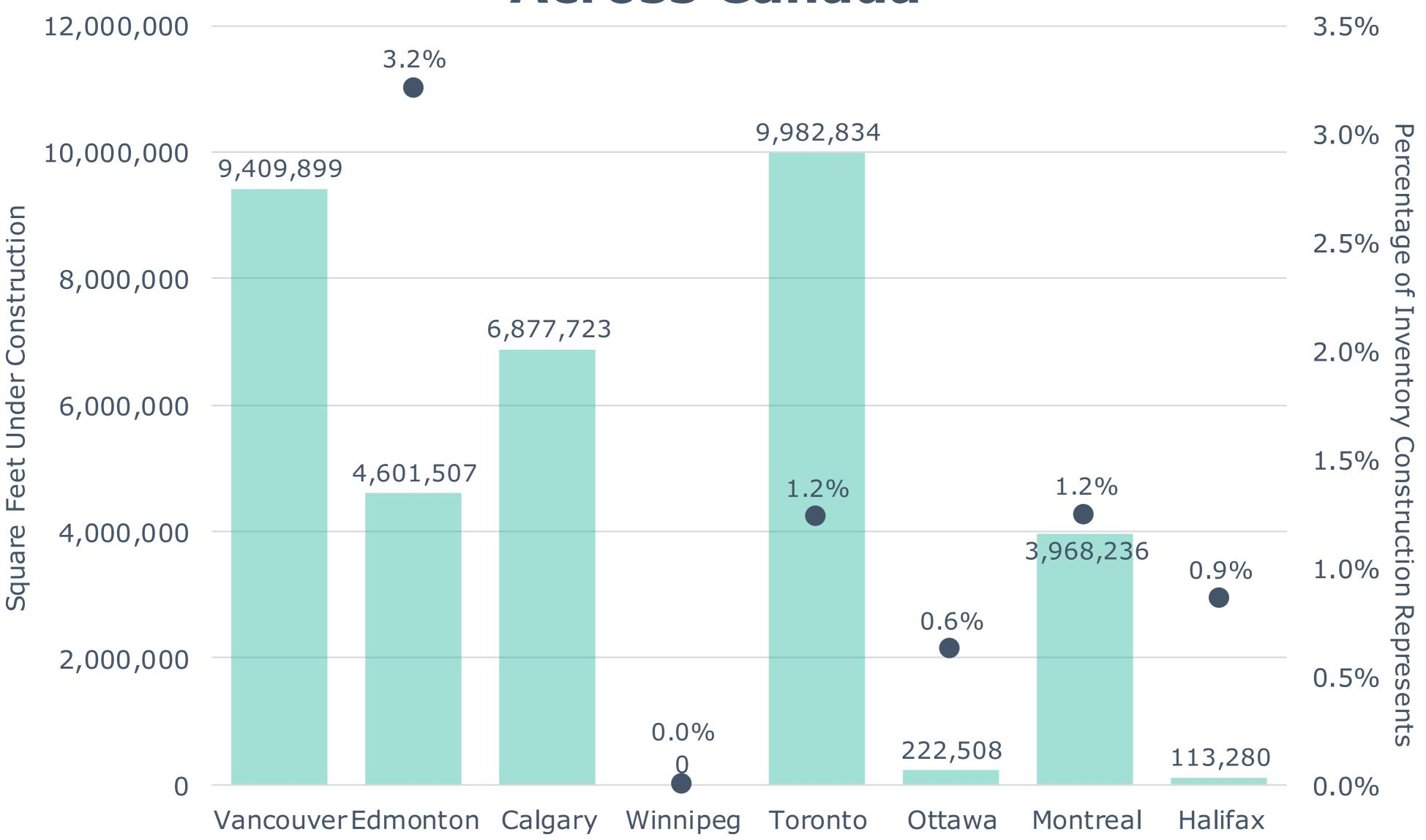
Suburban Office Space Under Construction Across Canada





Percentage of Suburban Inventory Construction Represents

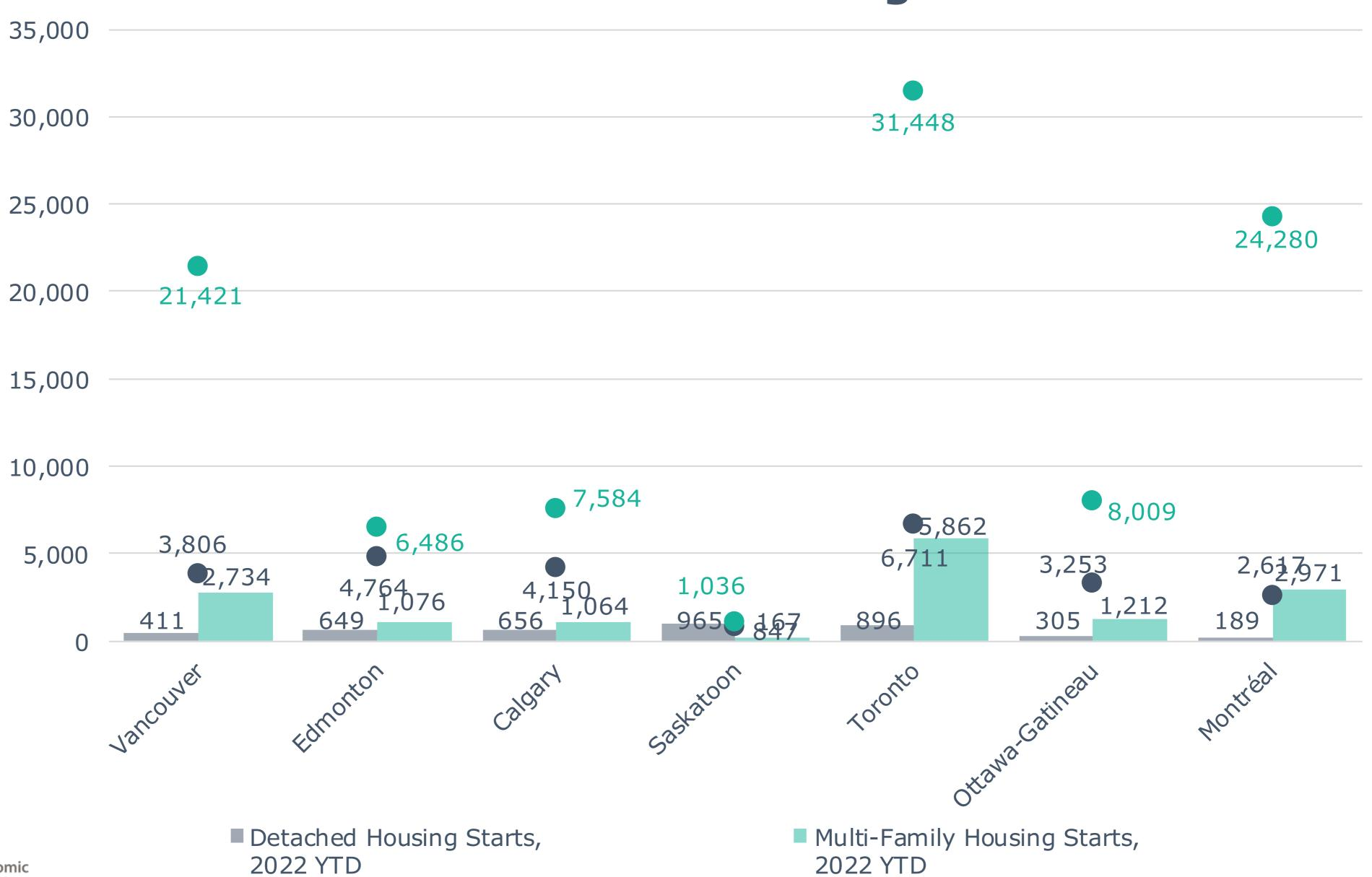
Industrial Space Under Construction Across Canada





Percentage of Industrial Inventory Construction Represents

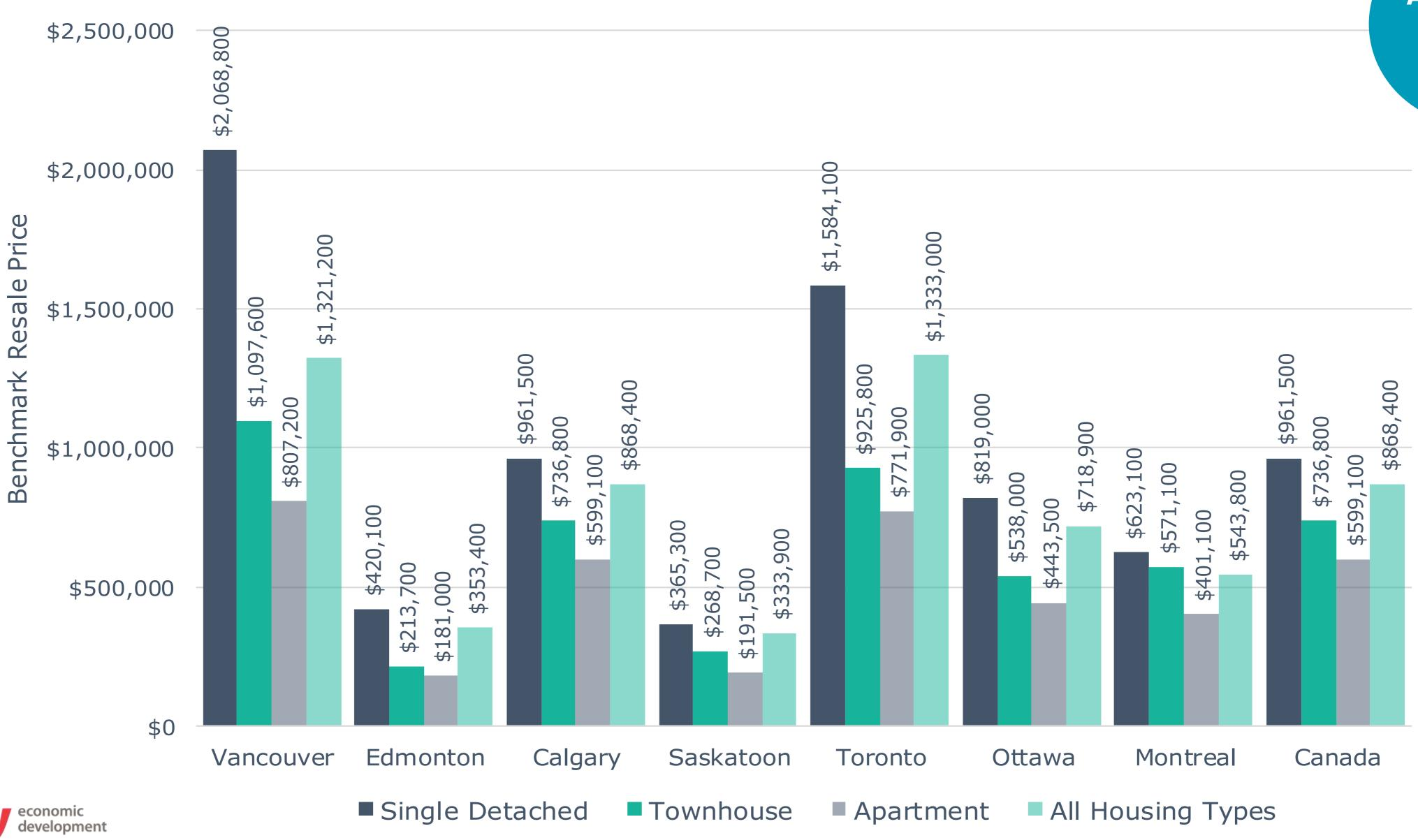
Year-to-Date Housing Starts Across Canada and Five-Year Averages





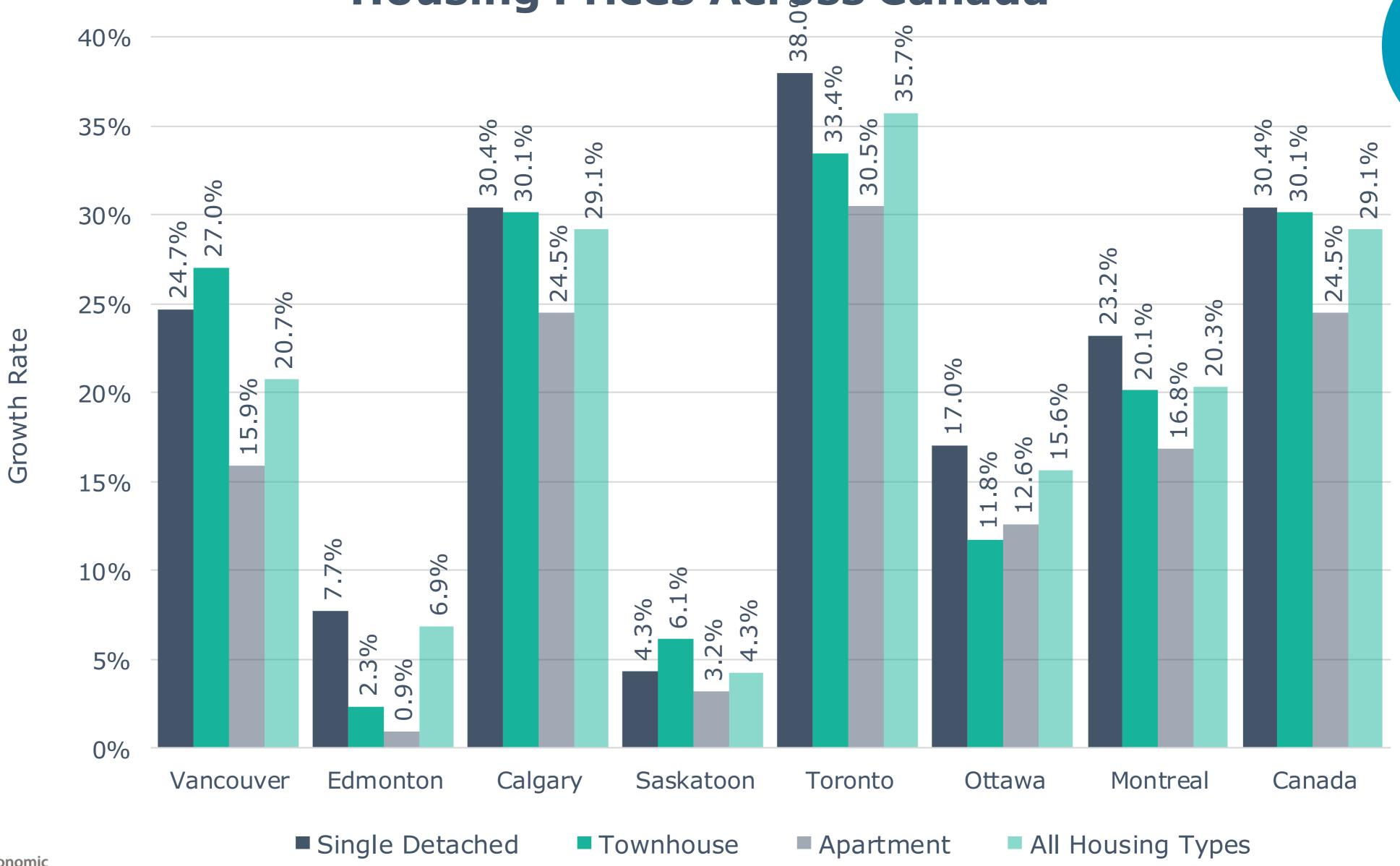
Current Benchmark Resale Housing Prices Across Canada

Affordable housing prices









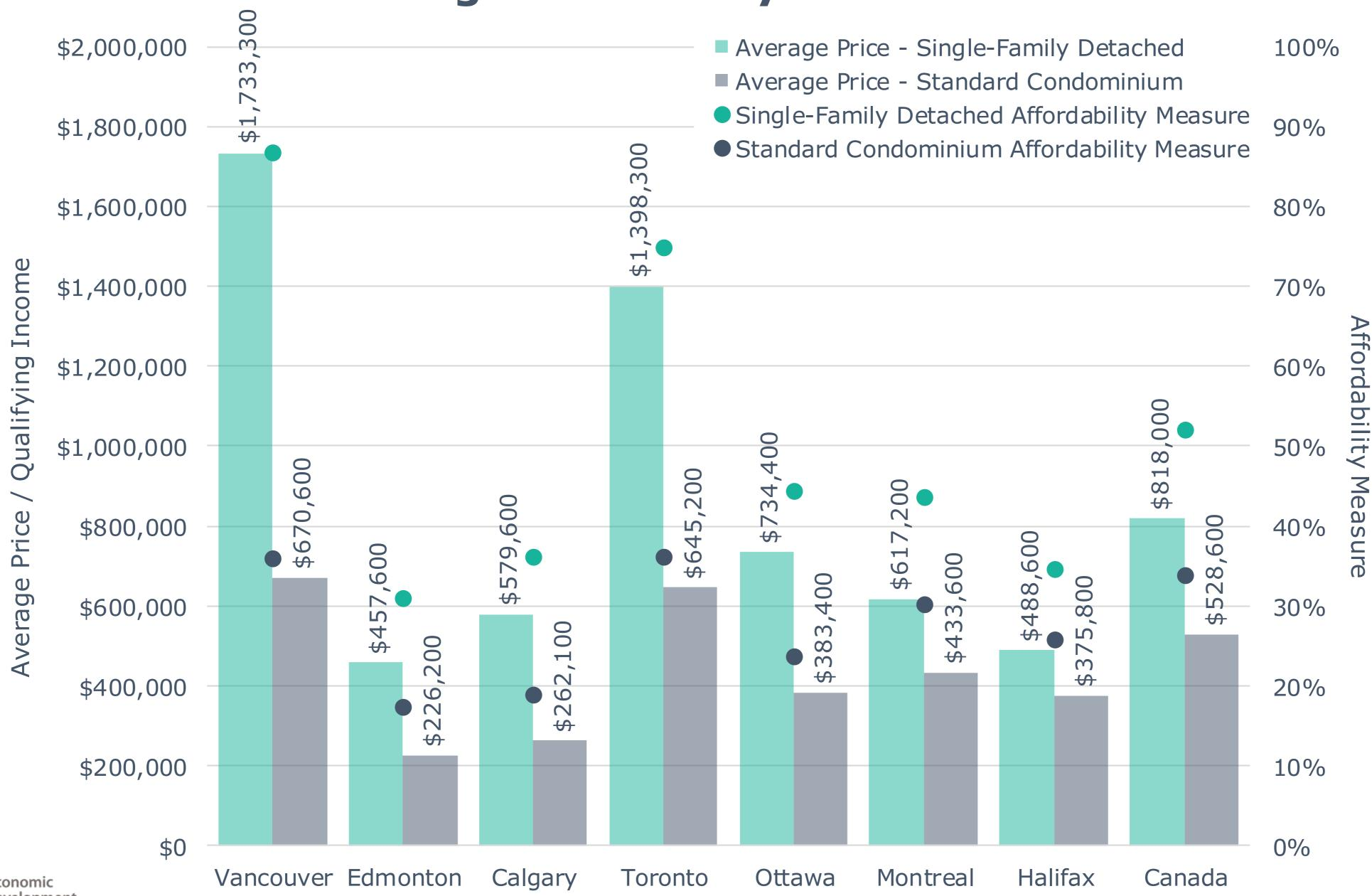


Balanced

housing

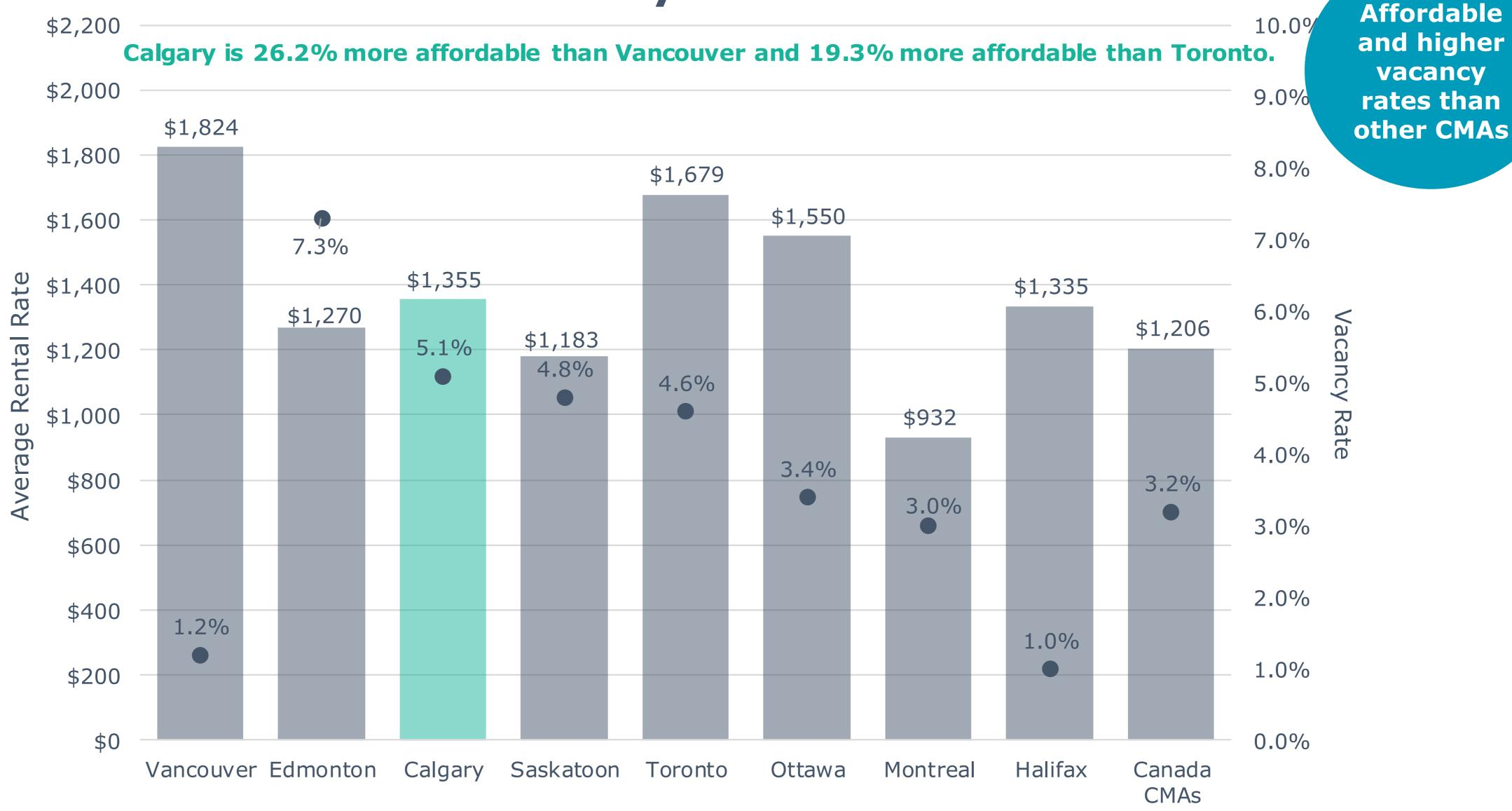
market

Housing Affordability Across Canada





Two-Bedroom Apartment Average Rent & **Vacancy Rate**





■ Two-Bedroom Private Apartment Average Rent

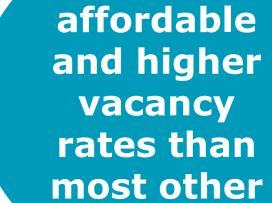
Two-Bedroom Private Apartment Vacancy Rate

vacancy

Two-Bedroom Condominium Average Rent & Vacancy Rate

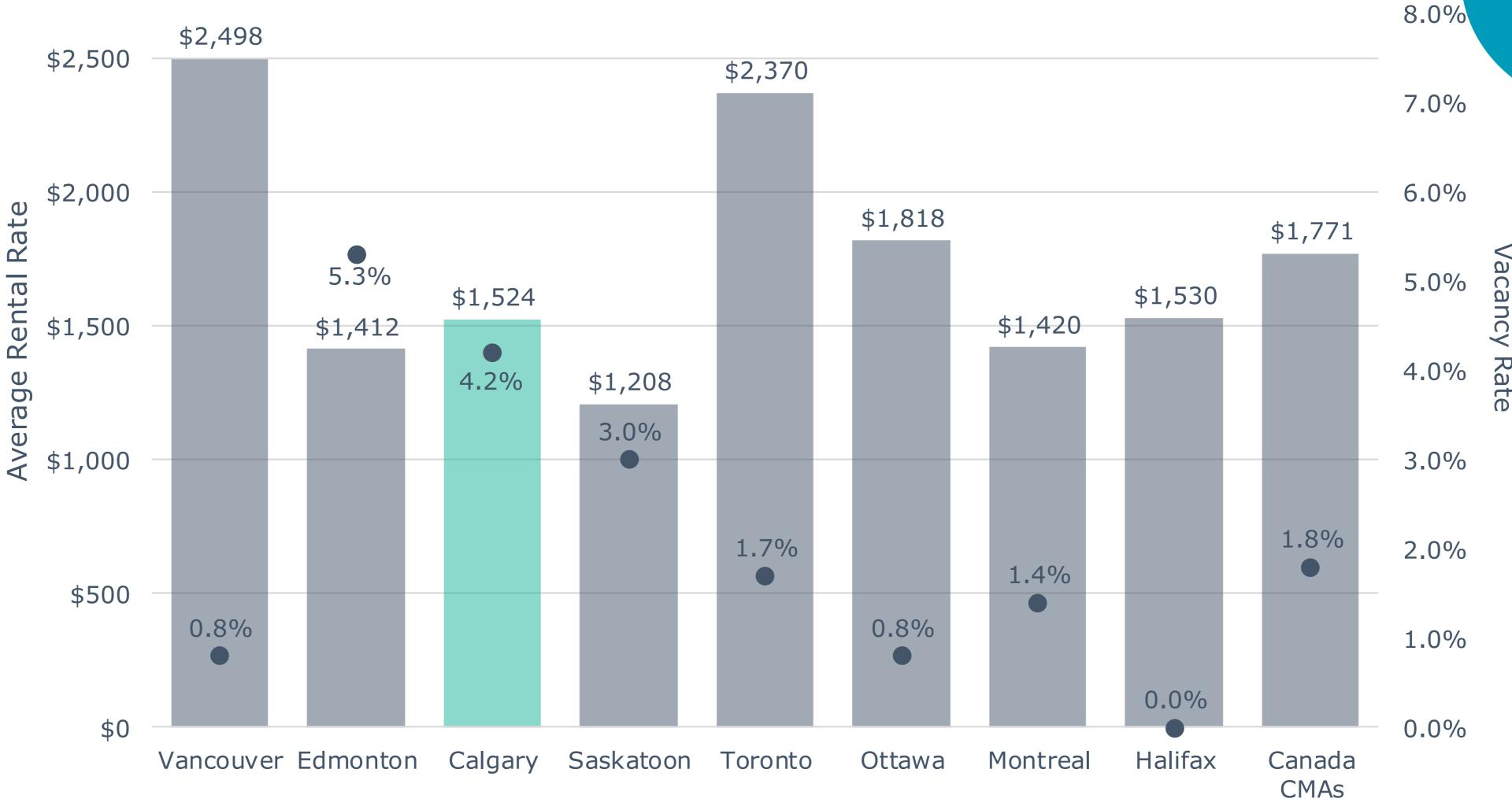
\$3,000 ______ 9.0%

Calgary is 22.4% more affordable than Vancouver and 35.7% more affordable than Toronto.



CMAs

More





Two-Bedroom Condominium Average Rent

Condominium Vacancy Rate

Calgary LEED Buildings

Canada ranked 2nd globally in LEED-certified projects.

All new occupied City-owned and City-funded buildings in excess of 500m² must meet or exceed the Gold level of the LEED® New Construction rating system.





LEED V4 & V4.1 Certified Buildings



Calgary Major Projects

July 2021						
Developer	Project Description	Project Cost \$ Millions	Timing	Status		
City of Calgary	Green Line LRT, Stage 1	\$5,500.0	2021 - 2026	Proposed		
WAM Development Group / AIMCo	StoneGate Landing	\$3,000.0	2010 - 2021	Under Construction		
Government of Alberta / Alberta Cancer Foundation	Calgary Cancer Centre	\$1,420.0	2017 - 2023	Under Construction		
Maple Projects Inc.	Highland Park Redevelopment	\$1,000.0		Proposed		
The City of Calgary, Calgary Sports and Entertainment Corporation	Calgary Arena and Events Centre	\$608.0	2021 - 2024	Proposed		
Calgary Stampede and Calgary Municipal Land Corp.	BMO Centre Expansion	\$500.0	2021 - 2024	Under Construction		
ATCO Pipelines	Calgary Urban Pipeline Replacement Project	\$450.0	2017 - 2022	Under Construction		
Calgary Municipal Land Corp. (CMLC)	Calgary Arts Commons Transformation Project	\$444.0	Commencing 2024	Proposed		
Shape Properties	West Mixed Use Development	\$400.0	Commencing 2021	Proposed		
City of Calgary	Bonnybrook Wastewater Treatment Plant D Expansion	\$400.0	2017 - 2022	Under Construction		

Source: Alberta Major Projects, Government of Alberta



Alberta Major Projects

	July 2021	
Sector	Number of Projects	Total Value of Projects \$ Millions
Agriculture and Related	3	\$80.9
Bioproduct	5	\$1,682.6
Chemical	4	\$8,800.0
Commercial	34	\$764.6
Forestry and Related	0	\$0.0
Industrial	19	\$593.0
Infrastructure	126	\$31,237.4
Institutional	149	\$9,261.0
Metals	2	\$700.0
Mixed-Use	29	\$9,962.4
Oil and Gas	17	\$15,555.0
Oil Sands	12	\$17,955.0
Pipelines	9	\$17,496.9
Power	62	\$14,828.6
Residential	118	\$5,891.8
Retail	17	\$371.3
Telecommunication	7	\$17,256.9
Tourism / Recreation	80	\$4,939.1
Total	693	\$157,376.5

Source: Alberta Major Projects, Government of Alberta




Why Calgary





Keep in Touch



(403) 221-7831 (888) 222-5855

info@calgaryeconomicdevelopment.com

calgaryeconomicdevelopment.com

3200, 500 Centre St SE, Calgary, AB T2G 0E3

Facebook.com/calgaryeconomic
Twitter.com/calgaryeconomic
Youtube.com/calgaryeconomic
LinkedIn.com/calgaryeconomic

